LZ-150 輔助架(向內開式門使用)

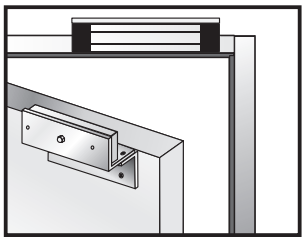

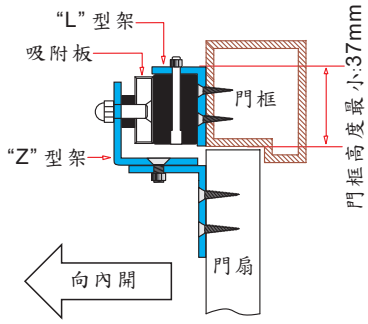

■ 運用的電磁鎖型號:10003S

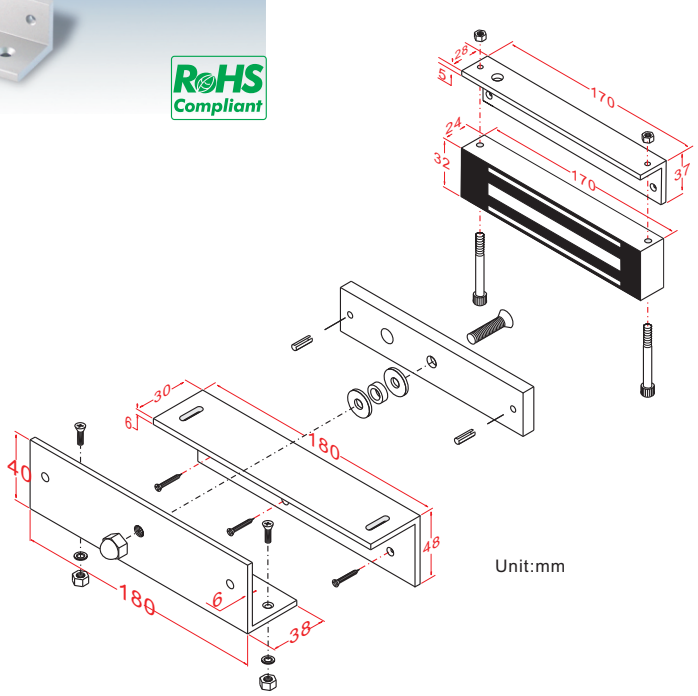

電磁鎖搭配LZ型輔助架安裝於向內開式門

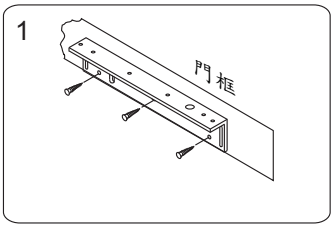

在門框適當位置固定LZ型輔助架的L架部分。必須注意不可影響門扇的開關。

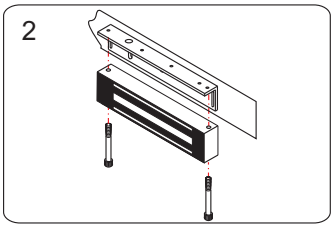

用內六角螺絲把電磁鎖固定在L架上。

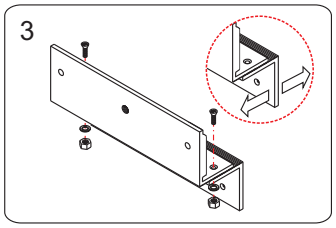

組裝LZ型輔助架的Z架部分。必須注意輔助架可以調動。

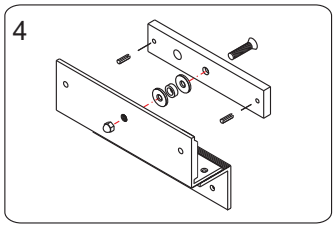

把插梽輕輕敲入吸附板。其目的是防止吸附板轉動。

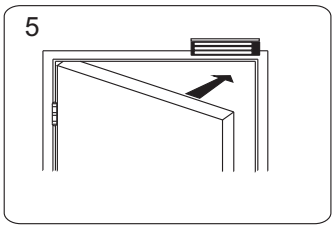

依照圖示組合吸附板以及"Z"型輔助架(橡膠墊片務必加入)。

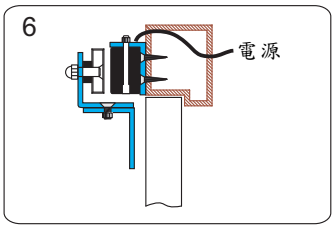

關上門，電磁鎖並送電源

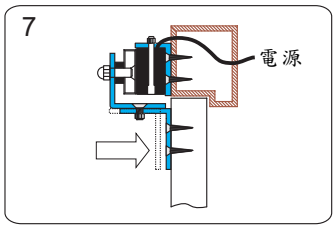

吸附板組與電磁鎖正確的吸住後，調整Z型輔助架部分頂到門扇。

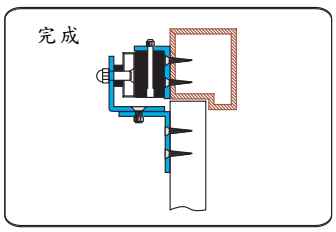

鎖緊Z型輔助架，完成。

環 球 工 業 有 限 公 司

Copyright © All rights reserved.
DM-CA-LZ-150-CN Ver. F Published on 2011.10.06

23678 新北市土城區中興路13號
TEL: +886-2-2267 1722 FAX: +886-2-2267 9576
E-Mail: domestic@usp-ltd.com
Website: www.usp-ltd.com